genius loci.cal 1072





Model Code F2301

date of issue 08-07-16 revision 00 revision of 19-01-22 (the present replaces any previous versions)

Designer: centro studi interno

Structure: pinewood, beech-wood, multilayer and plywood covered with polyurethane foam. Additional cover in thermo-bonded fiber lined with

Spring system: elastic webbing.

Seat Padding: seat cushions in ecologic polyurethane foam and memory foam sheet, covered with 100% polyester layer. Additional cover in thermo-bonded fiber lined with canvas.

Back Padding: feather mix back cushions.

Arm Interior: feather mix arm cushions.

Removability: removable covers on back, seat and arm cushions only.

Sewing: leather covers feasible with contrast stitching in the colors available; cuts and sewing vary on microfiber (or fabric) covers.

Mechanisms: manually liftable panel positioned on the upper rear side of the sofa; the panel can be manually lifted thanks to two metal joints. A 90° rotation of the panel allows the back cushions to be repositioned, thus increasing the seat depth by 18 cm and the height of the model by 18 cm. RHF/LHF mer. sq. chair corn. sq. (043/044) is not equipped with any mechanism on the corner.

Components: the model comes equipped with n. 1 loose arm cushion per arm side, that can be used as lumbar support when the back is positioned upwards. An armrest cushion per seat is recommended.

Standard feet: the model is lifted 16 cm off the floor. Shiny metal standard feet. Alternatively, it is possible to choose among the standard finishes enclosed in the sample book. The sample book also includes "special" finishes available with a price upcharge, subject to production approval. Some versions may be equipped with hidden feet with a supporting structural function.

Optional versions: feather mix arm cushions (version 683)

Please note: leather covers come in combination with Ladv. a soft. suede-effect microfiber fabric. Lady is a water-repellent fabric; it is placed on the rear side of back cushions and armrest pillows, both loose and reversible, and on part of the frame. The color of the fabric is not always identical to the color of the leather; it does however match with it ("toneon-tone"). Alternatively customers may choose the desired color match and indicate their color choice on the order. The colors available for this article are shown in the Lady's folder.

Density of seat and back kg/cbm (±5%) (1)

Markets	Seat	Back
1	35/slowflex 50m Medium	piuma
D - NL - CH		
USA - California		
GB	35/ v.e. 50 cm fire retardant	piuma fire retardant
Others	35/slowflex 50m Medium	piuma

Note: when no values/contents are specified in the chart, please refer to 'Others' field/area

⁽¹⁾Density: volume mass apparently determined on materials without any kind of covers and according to the UNI EN ISO 845 regulations. Indicated values refer to production averages; the Company reserves the right, if needed, to make changes to the declared technical characteristics. Before use, it is advisable to look at the SAFETY INFORMATION TECHNIQUE for info regarding use and protection of people and of the environment, in compliance with existing EEC regulations.

Coverinas

_			
	suggested	not suggested	not possible
thick leathers	✓		
thin elastic leathers	✓		
natural leathers	✓		
fabric*	✓		
microfibre*	✓		
leather + split			✓
DeLuxe			✓
multi colour**			✓
multi-category**			
multi covering**			✓

only one colour fabric covers are available. ease note: for not removable models, only one colour Hauric omponents / Optional verse approx and microllibers are not available for the L/K, market







1072_lady0 Feet

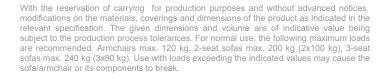
1072_lady1



Р	M	9	8	8
	P	PM	PM9	PM98

1 101000		

Ottoman





genius loci. cal 1072



L Length - H Height - D Depth - SH Seat Height - SD Seat Depth Dimensions refer to maximum sizes of the version with closed mechanism (where available).













dimensions

Description





L 206 H76 D104 SH44 SD56

L 231 H76 D104 SH44 SD56

L 97 H44 **D**97 **SH**- **SD**-

big ottoman













L 59 H36 D14 SH- SD-





lumbar support

L 67 H40 D15 SH- SD-

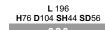




1 left arm fac. 2



1right arm facing



1left arm facing 3

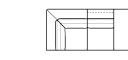




<u>cha</u>ise lon.rhf arm fac



L 103 H76 D164 SH44 SD116 420 chaise lon.lhf arm fac



L 222 H76 D104 SH44 SD56 sq.cor.chr.sq.mer

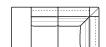


L 222 H76 D104 SH44 SD56



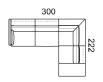
L 222 H76 D104 SH44 SD56

mer.rh lifthead



L 222 H76 D104 SH44 SD56 G93

sq.corn.chair. mer.lh lifthead



L -H- D- SH- SD-

320 + 043



